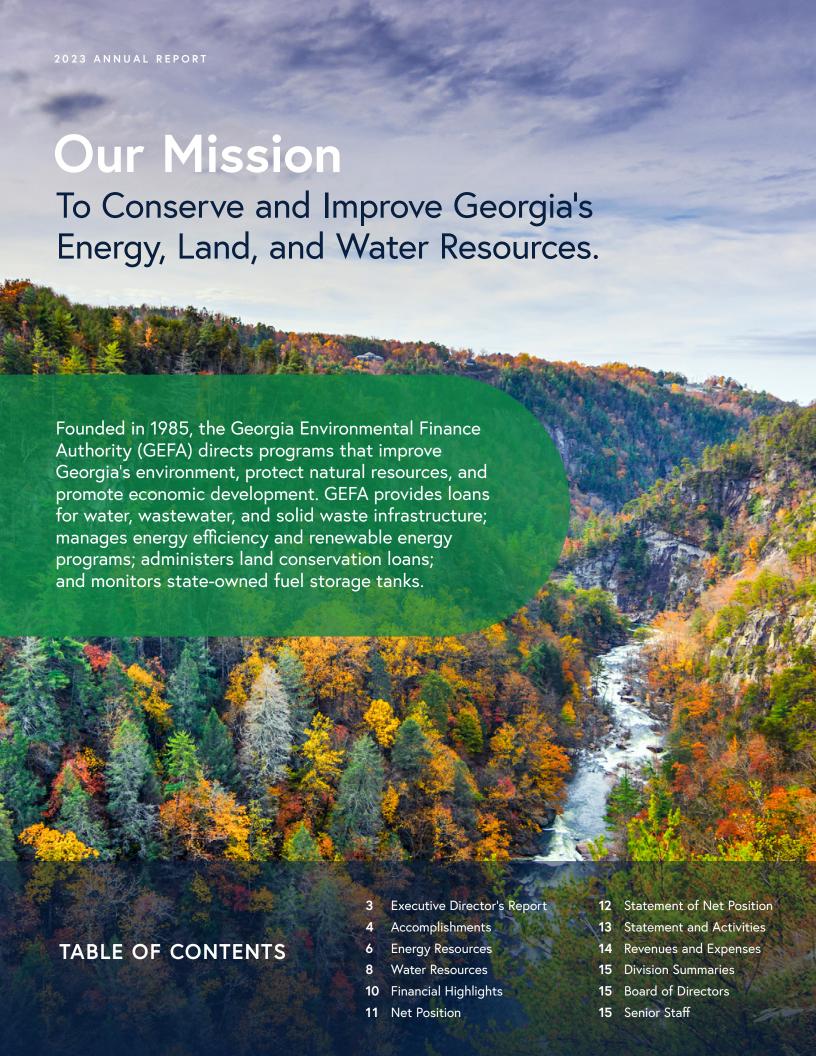


GEORGIA ENVIRONMENTAL FINANCE AUTHORITY



# **Executive Director's Report**

To the Governor, Members of the General Assembly, and Georgia Citizens:

I am pleased to present the fiscal year 2023 (FY2023) annual report. Thanks to our dedicated and hardworking team, GEFA had a productive and busy year.

Having received an influx of federal funding, GEFA has put those resources to work for Georgians. Specifically, we have prioritized funding for communities with limited access to financial markets for the purpose of upgrading water and sewer infrastructure. Additionally, we worked closely with the Georgia Environmental Protection Division (EPD) to implement the federal mandate to inventory and replace lead service lines across the state. The state of Georgia is required to submit the initial statewide inventory on October 16, 2024.

To date, GEFA has provided almost \$6 billion in low-interest loans to cities, counties, and infrastructure authorities, which has supported more than 2,100 water, wastewater, solid waste, and land conservation projects across Georgia. In FY2023, there were 49 new loans with \$84.1 million in debt service savings.

GEFA understands it can be challenging for some communities to invest in infrastructure. Through an affordability scoring system, we help these communities receive financing by awarding principal forgiveness based on the affordability score. Two examples are the city of Lavonia and the city of Wrightsville.

The city of Lavonia was awarded a \$2.5 million Drinking Water State Revolving Fund loan to upgrade its water system. An interconnection with the city of Monroe will also serve as an emergency water supply for the city. This project will increase system pressure and improve the efficiency of the water system. The city will receive \$900,000 in principal forgiveness for this project based on the affordability score.

The city of Wrightsville was awarded a \$7.1 million Clean Water State Revolving Fund loan to upgrade its water pollution control plant that had reached the end of its useful life. The city will receive \$1.1 million in principal forgiveness for this project based on the affordability score.

GEFA also promotes energy efficiency and the use of renewable energy sources through several energy programs. In June 2023, the Energy Resources Division hosted an energy assurance tabletop exercise. The event brought together local, state, national, and industry partners to discuss statewide response and coordination efforts to energy security incidents. The feedback from this exercise was very informative in updating the State Energy Security Plan and to further strengthen public-private partnerships in the state.

The Weatherization Assistance Program provides free energy efficiency measures to the homes of low-income households in the state of Georgia. In FY2023, GEFA weatherized 692 homes positively impacting 1,189 Georgians.

In the next few years, GEFA will receive even more federal funds for energy and water projects. We are committed to working with federal, state, and local leaders to ensure these funds will be allocated to the communities that want and need them the most. GEFA has made great strides in program growth and development, which will have a long-term, positive impact on the state of Georgia.

Our work would not be possible without the support of Governor Kemp, the General Assembly, and many state agencies. We appreciate their support and look forward to continuing our work to protect Georgia's energy, land, and water resources.

Sincerely,

Hunter Hill, Executive Director

## Accomplishments Fiscal Year 2023

GEFA increases the capacity and quality of Georgia's water supply, supports the protection and preservation of Georgia's land resources, and promotes conservation and advancement of Georgia's energy resources. GEFA continues to build on this success through its commitment to protecting Georgia's natural resources and supporting economic development.



# Conserving Georgia's Energy Resources



Forty-one K-12 and higher education building operators received Building Operator Certification training.



The Weatherization Assistance Program (WAP) weatherized 692 homes positively impacting 1,189 Georgians with an estimated energy savings of 20,276 MBtu



The Bipartisan Infrastructure Law provided almost \$2 million in WAP funding.



The Fuel Storage Tank Program provided maintenance and compliance assistance to 638 fuel storage tanks for 24 state agencies and departments.



GEFA helped its agency partners pass 64 fuel storage tank site compliance inspections.



GEFA completed the annual registration for 322 state-owned underground fuel storage tanks.

## Improving Georgia's Water Resources



Projects financed by GEFA provided reliable water, wastewater, and solid waste service to more than 900,000 Georgians.



The Clean Water State Revolving Fund awarded 23 loans totaling \$309.4 million.



The Drinking Water State Revolving Fund awarded 18 loans totaling \$91.1 million.



The Bipartisan Infrastructure Law provided \$42.5 million in supplemental and base annual funding.



The Georgia Fund awarded seven loans totaling \$70.2 million.



The Georgia Reservoir Fund awarded one loan totaling \$328,000.



GEFA provided financing to 49 communities with \$84.1 million in debt service savings.

## **Energy** Resources

The Energy Resources Division promotes energy efficiency, renewable energy, and energy assurance programs to improve environmental quality and stimulate sustainable economic development.

The State Energy Program provides financial assistance and technical support for energy efficiency and renewable energy programs.

The Weatherization Assistance Program provides energy efficiency measures to low-income households.

Energy Performance Contracting allows the state to finance building improvements guaranteed to lower energy and water consumption. The Energy Assurance Program works closely with the Georgia Emergency Management Agency, other state agencies, and private sector stakeholders to develop energy emergency planning resources and to lead exercises designed to ensure better emergency coordination.

The Fuel Storage Tank Program serves as the central management office for state agencies and institutions with fuel storage tanks.

## GEFA's Energy Assurance Tabletop Exercise

In recent years, emergencies and other threats impacting energy supply have become more frequent and costly. The Georgia Environmental Finance Authority (GEFA) recognizes these changes, and as part of its resiliency efforts, GEFA hosted a one-and-a-half-day energy emergency tabletop exercise. During this event, there were discussion panels, a working lunch, and a tabletop exercise based on fictitious emergency events.

Discussion panelists presented relevant topics concerning the national and state-level energy sector and included topics on Georgia's current energy preparedness initiatives, energy security at the regional and national level, energy interdependencies, and local impacts from extended outages.

The working lunch focused on impacts to critical infrastructure and energy restoration efforts that have been problematic across the country. The tabletop exercise scenario consisted of three modules based on events following a natural hazard event. The modules included physical attacks on substations, cybersecurity attacks on natural gas utilities, and restoration and recovery implications.

During the tabletop exercise, participating partners and government agencies demonstrated a strong



understanding of energy and cybersecurity emergency preparedness by referencing their actions and plans when responding to the fictitious scenario. These agencies highlighted the importance of educational training to stay ahead of future incidents and demonstrated the importance of response expectations, communication, and coordination between government agencies and the energy sector partners. Recovery and restoration efforts were demonstrated during the event by identifying the appropriate mutual assistance and aid agreements between impacted and unimpacted energy and regional partners.

## **Energy Partners**

- American Petroleum Institute
- Colonial Pipeline
- Georgia Power
- Georgia Systems Operations
- Georgia Transmission Corporation
- Oglethorpe Power
- Southern Company Gas

## Regional and Federal Partners

- Tennessee Department of Environment and Conservation
- Florida Department of Agriculture and Customer Services – Office of Energy
- National Association of State Energy Officials
- U.S. Department of Energy Office of Cybersecurity, Energy Security, and Emergency Response
- U.S. Department of Transportation

### State and Local Partners

- Fulton County Emergency Management Agency
- Georgia Department of Agriculture
- Georgia Department of Human Services
- Georgia Department of Natural Resources
- Georgia Department of Transportation
- Georgia Emergency Management Agency
- Georgia Environmental Finance Authority
- Georgia Rural Water Association
- Georgia Technology Authority

## Water Resources

The Water Resources Division supports the development of water, wastewater, and solid waste infrastructure projects, which help protect the environment, facilitate economic development, accommodate population growth, and safeguard public health.

The Georgia Fund is a state loan program for water, wastewater, and solid waste infrastructure.

The Georgia Reservoir Fund is a state loan program for reservoir and water supply infrastructure.

The Clean Water State Revolving Fund is a federal loan program for water quality and wastewater treatment infrastructure.

The Drinking Water State Revolving Fund is a federal loan program for drinking water infrastructure.

The WaterFirst Program recognizes a local government's commitment to responsible water stewardship for environmental and economic benefits.



## GEFA and Bryan County - A Historic Partnership

In May 2022, Governor Kemp and Hyundai Motor Group announced an investment of \$5.4 billion to build Hyundai's first fully dedicated electric vehicle (EV) and battery manufacturing facility at the Bryan County megasite. Construction on this 2,923-acre site is in full swing. When complete by late 2025, the site will have 11 buildings totaling more than 16 million square feet.

Creating jobs is one of the state's top priorities Economic development affords Georgia citizens the opportunity to provide for themselves, their families, and to improve their quality of life. An integral part of keeping Georgia the No. 1 state for business is investing in critical infrastructure.

The Georgia Environmental Finance Authority provided a \$37.1 million Georgia Fund Ioan to Bryan County to install new water and sewer infrastructure to serve anticipated industrial, commercial, and residential developments related to this facility.

Bryan County also received \$135 million in American Rescue Plan funds through the state and a \$15 million match from local governments in the region and the Savannah Harbor-Interstate 16 Corridor Joint Development Authority.

Batteries for the Hyundai EVs will be manufactured at the site through a partnership with LG Energy Solution. Together, the two companies plan to invest a total of \$7.59 billion. The facility will create 8,500 new jobs and manufacture 300,000 vehicles a year.

To date, this is the largest economic development project in Georgia history.

### **FISCAL YEAR 2023**

## Financial Highlights

The narrative overview and analysis of the financial activities for the fiscal year ended June 30, 2023, provides additional detail on GEFA's financial performance.

- Total assets and deferred outflows of resources exceeded its liabilities and deferred inflows of resources at the close of the fiscal year by more than \$2.8 billion (net position). Of this amount, \$57.5 million was from governmental activities and \$2.8 billion was from business-type activities.
- GEFA's total net position increased by \$157.6 million.
   The net position in governmental activities increased by \$1.3 million while the net position of business-type activities increased by \$156.3 million.
- Total governmental revenues decreased by \$4.4
  million from 2022. The decrease in revenue is mostly
  attributable to a decrease in operating grants and
  contributions due to a reporting entity change moving
  certain financial activities into proprietary fund types.
- Operating grants and contributions within businesstype activities increased by \$81.1 million. This increase is mostly due to additional revenue from funding provided under the Bipartisan Infrastructure Law.

## FY2023 Net Position

		PRIMARY GO	OVERNMENT				
The state of the s	GOVERNMENTAL ACTIVITIES		BUSINESS-TYPE ACTIVITIES		TOTAL		INCREASE (DECREASE)
The second second	2023	2022	2023	2022	2023	2022	%
Current and other assets	\$ 65,116,798	63,437,103	2,790,548,092	2,631,421,392	2,845,664,890	2,694,858,495	5.6%
Capital assets	1,416,292	1,617,478		_	1,416,292	1,617,478	(12.4%)
Total assets	66,533,090	65,054,581	2,790,548,092	2,631,421,392	2,847,081,182	2,696,475,973	5.6%
Deferred outflows of resources	3,266,535	1,675,859		<u>-</u>	3,266,535	1,675,859	94.9%
Long-term liabilities outstanding	7,356,396	3,217,685		_	7,356,396	3,217,685	128.6%
Other liabilities	4,288,255	3,780,580	5,121,834	2,285,295	7,356,396	3,217,685	128.6%
Total liabilities	11,644,651	6,998,265	5,121,834	2,285,295	16,766,485	9,283,560	80.6%
Deferred inflows of resources	630,036	3,548,984			630,036	3,548,984	(82.2%)
Net position:							
Investment in capital assets	1,416,292	1,617,478		_	1,416,292	1,617,478	(12.4%)
Restricted	47,919,147	46,476,561	2,176,359,032	2,033,027,210	2,224,278,179	2,079,503,771	7.0%
Unrestricted	8,189,499	8,089,152	609,067,196	596,108,887	617,256,695	604,198,039	2.2%
Total net position	\$ 57,524,938	56,183,191	2,785,426,228	2,629,136,097	2,842,951,166	2,685,319,288	5.9%

The complete audited information is available at gefa.georgia.gov.

## **FINANCIAL HIGHLIGHTS**

## FY2023 Statement of Net Position

	,	COMPONENT UNIT		
ASSETS	GOVERNMENTAL ACTIVITIES	BUSINESS-TYPE ACTIVITIES	TOTAL	GA. ENVIRON. LOAN ACQ. CORP
Cash	\$ 805,174	8,776,924	9,582,098	3,831
Investments	55,004,998	1,061,360,274	1,116,365,272	73,041,366
Due from other governments	8,439,576	6,030,850	14,470,426	
Internal balances	384,613	(384,613)		
Accrued interest receivable		5,398,924	5,398,924	46,546
Loans receivable		1,709,365,703	1,709,365,703	12,963,793
Other assets	7,250		7,250	
Net OPEB asset	475,187	46.5	475,187	
Capital assets, net of accumulated depreciation	1,416,292		1,416,292	
Total assets	66,533,090	2,790,548,062	2,857,081,152	86,055,536
DEFENDED OUTELOWS OF DESCUREES				Self Self
DEFERRED OUTFLOWS OF RESOURCES	445.240		445.240	
Related to other postemployment benefits	445,369		445,369	
Related to pensions	2,821,166		2,821,166	
Total deferred outflows of resources	3,266,535	_	3,266,535	_ 
LIABILITIES				
Accounts payable and accrued liabilities	2,946,467	5,120,234	8,066,701	9,500
Accrued payroll	1,687		1,687	
Due to other governments		1,600	1,600	11,674
Unearned revenue	1,340,101		1,340,101	
Long-term liabilities:				
Compensated absences, current	115,399		115,399	<u> </u>
Compensated absences, noncurrent	346,198		346,198	_
Net OPEB liability	347,165		347,165	_
Net pension liability	6,547,634		6,547,634	_
Total liabilities	11,644,651	5,121,834	16,766,485	21,174
DEFENDED IN LOW OF DESCRIPTION				
DEFERRED INFLOWS OF RESOURCES	4/0.044		440.044	
Related to other postemployment benefits	468,044		468,044	
Related to pensions	161,992	_	161,992	
Total deferred inflows of resources	630,036	_	630,036	
NET POSITION				
Investment in capital assets	1,416,292		1,416,292	
Restricted for:			SERVED TO	
Grant programs	2,746,164		2,746,164	
Loan programs	45,172,983	2,176,359,032	2,221,532,015	
Unrestricted	8,189,499	609,067,196	617,256,695	86,034,362
Total net position	\$ 57,524,938	2,785,426,228	2,842,951,166	86,034,362

 $The \ complete \ audited \ information \ is \ available \ at \ gefa. georgia. gov.$ 

## FINANCIAL HIGHLIGHTS

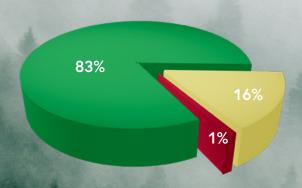
## FY2023 Statement of Activities

	92 (200 <b>0000000</b> 000000000000000000000000000	C PARTY N	TO PERSON AND ADDRESS OF THE PERSON AND ADDR	to consider a	The second second second		TAX TO SERVICE TAX	LIMBONE MONTH.
	PROGRAM REVENUES				NET (EXPENSE) REVENUE AND CHANGES IN NET POSITION			
FUNCTIONS/PROGRAMS:	EXPENSES	CHARGES FOR SERVICE	OPERATING GRANTS AND CONTRIBUTIONS	CAPITAL GRANTS AND CONTRIBUTIONS	GOVERNMENTAL ACTIVITIES	BUSINESS-TYPE ACTIVITIES	TOTAL	COMPONENT UNIT
GOVERNMENTAL ACTIVITIES:								
General government	\$ 7,104,565		13,738,914	130	6,634,349		6,634,349	
Water and wastewater	5,854,717	4,307,299	1,774,572		227,154	2/262	227,154	
Energy and environment	11,222,986	4,307,277	11,317,430		94,444	7	94,444	
Total governmental activities	24,182,268	4,307,299	26,830,916	_	6,955,947	_	6,955,947	
BUSINESS-TYPE ACTIVITIES:								
Water and wastewater	17,430,275		17,430,275		3 1 3 <u>-</u>	1 1 1 1 1 1 1 1 1 1 1 1 1 1 1 1 1 1 1	<u>_</u>	
Storage tank maintenance	862,673	1,036,800	16,357		A Area	190,484	190,484	
Outdoor stewardship and land conservation	18,796,868		29,106,365			10,309,497	10,309,497	
General and administrative	400,682	30,254,078	107,744,888		<u>-</u>	137,598,284	137,598,284	
Total business-type activities	\$ 37,490,498	31,290,878	154,297,885	_	_	148,098,265	148,098,265	
Total primary government	\$ 61,672,766	61,672,766	181,128,801	_	6,955,947	148,098,265	155,054,212	
COMPONENT UNIT:								
Georgia Environmental Loan Acquisition Corporation	\$ 36,567	551,389	2,524,397	_				3,039,219
Total component units	\$ 36,567	551,389	2,524,397	_			_	
GENERAL REVENUES:								
Unrestricted investment earnings					\$ 2,121,560		2,121,560	
Miscellaneous					452,966	3,140	456,106	13,969
Transfers					(8,188,726)	8,188,726	-	
Total general revenues and transfers					(5,614,200)	8,191,866	2,577,666	3,053,188
Changes in net position					\$ 1,341,747	156,290,131	157,631,878	3,053,188
Net position – July 1					56,183,191	2,629,136,097	2,685,319,288	82,981,174
Net position – June 30					\$57,524,938	2,785,426,228	2,842,951,166	86,034,362

The complete audited information is available at gefa.georgia.gov.

### **FINANCIAL HIGHLIGHTS**

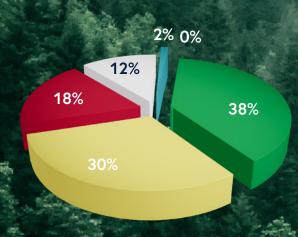
## 2023 Revenues and Expenses



## Fiscal Year 2023 Revenues

Total Revenues	\$219,304,644	100%
Investment earnings, unrestricted	\$2,121,560	1%
Charges for Services and Other Revenue*	\$36,054,283	16%
Operating Grants and Contributions	\$181,128,801	83%

<sup>\*</sup> Includes restricted investment earning



## Fiscal Year 2023 Expenses

Total Expenses	\$61,672,766	100%
General and administrative	\$400,682	0%
Storage Tank Maintenance	\$862,673	2%
General Government	\$7,104,565	12%
Energy and Environment	\$11,222,986	18%
Outdoor stewardship and land conservation	\$18,796,868	30%
Water and Wastewater	\$23,284,992	38%

### **ADMINISTRATION**

The Administration Division provides administrative support to staff, customers, and the board of directors; oversees office operations; and maintains the file management system for GEFA.

#### **FINANCIAL SERVICES**

The Financial Services Division provides financial underwriting and loan servicing for Georgia communities. The division also ensures compliance with state and federal accounting policies by preparing and submitting financial reports, monitoring division accounts, and managing GEFA's budget.

#### **HUMAN RESOURCES**

The Human Resources Division supports GEFA's workforce development by developing, maintaining, and communicating office policies, employee benefits and compensation, and training and awards programs.

#### INFORMATION TECHNOLOGY

The Information Technology Division develops GEFA's internal and external technical architecture, facilitates secure electronic access to information and services, and protects information systems and data.

#### **LEGAL SERVICES**

The Legal Services Division functions as legal advisor to GEFA's business and personnel matters, including contracts, agreements, environmental and job safety standards, litigation, open records requests, and tax code requirements.

#### **PUBLIC AFFAIRS**

The Public Affairs Division educates internal and external stakeholders about GEFA's infrastructure and financing programs, and state energy, land, and water conservation initiatives and policies.

### **BOARD OF DIRECTORS**

Commissioner Scott Orenstein Chairman Lowndes County

Mayor Mike Young Vice Chairman City of McRae-Helena

**Greg Griffin**Secretary
State Auditor

Mayor Jimmy Andrews City of Sandersville

Commissioner Eugene Cason Dooly County

Councilmember Christopher Hightower City of Barnesville Commissioner Christopher Nunn Georgia Department of Community Affairs

Chairman Ted Rumley
Dade County Board of
Commissioners

**Rick Story** At-Large Member

**Travis Turner** At-Large Member

Commissioner Pat Wilson Georgia Department of Economic Development

### **SENIOR STAFF**

**Hunter Hill**Executive Director

**Kristofor Anderson**Director of Energy
Resources

**Tammi Fuller**Director of Legal
Services

**David Gipson**Director of Water
Resources

**Jammie Harden**Director of Financial
Services

Shane Hix Director of Public Affairs and Information Technology

Glendale Jones
Director of Human
Resources

Susan Lucki Director of Administration

\*As of June 2023

GEORGIA ENVIRONMENTAL FINANCE AUTHORITY

# Annual Report 2023

